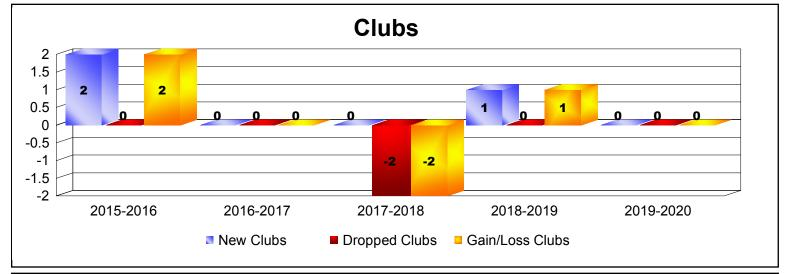
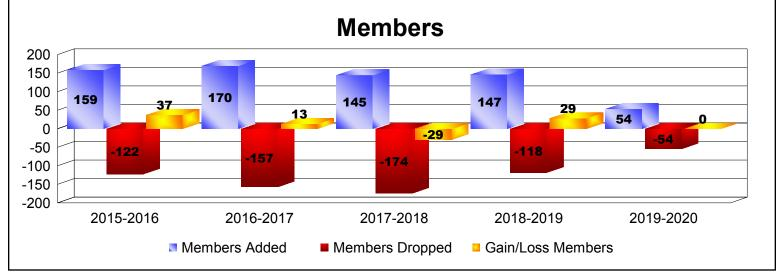
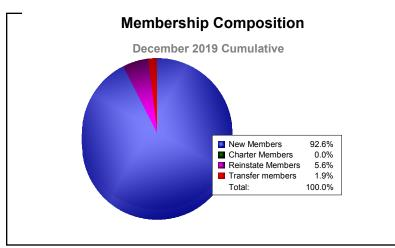
District 11 D2

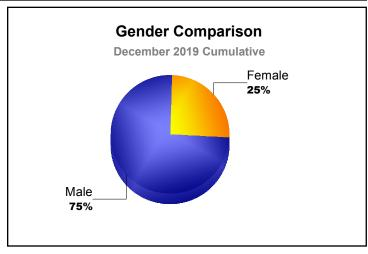
As of December 2019 Cumulative

Year	New Clubs	Dropped Clubs	Gain/ Loss Clubs	New Members	Charter Members	Reinstate Members	Transfer Members	Total Member Added	Total Members Dropped	Gain/ Loss Members
2015-2016	2	0	2	111	41	2	5	159	-122	37
2016-2017	0	0	0	155	0	8	7	170	-157	13
2017-2018	0	-2	-2	132	1	7	5	145	-174	-29
2018-2019	1	0	1	120	20	5	2	147	-118	29
2019-2020	0	0	0	50	0	3	1	54	-54	0
Average	1	0	0	114	12	5	4	135	-125	10









MBR0065 Page 1 of 1 1/6/2020 4:31:27AM